Graphtec CE6000-60 Plus 24" Vinyl Cutter and Plotter with Stand

Instruction Manual



Call Us at 1-800-944-4573

GRAPHTEC

Increased ease-of-use and newly developed software deliver high performance and productivity!

NEW Cutting Plotter CE6000 Plus series

CE6000-40 PLUS / CE6000-60 PLUS / CE6000-120 PLUS



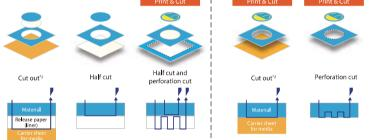
www.graphteccorp.com



The cost/performance leading cutting plotter continues to evolve

The CE6000 Plus series is equipped with professional features such as a registration mark sensor and perforation cutting ability at a low cost. Supported software includes advanced cutting functions that improve work efficiency and productivity.





Reliable long length tracking in 5 m long^{*3}

The new media stocker ensures a more stable media feed. A brake system is incorporated to assist loading heavy rolls of media properly. On the CE6000-120 PLUS, the pressure of the center push roller has two settings to suit all types of media. It prevents media lifting without leaving a trace mark and provides stable long-length cutting. The optional basket improves long-length . cutting even further.







Basket (Option for the CE6000-60 PLUS/120 PLUS)

Switching the pressure of the center push roller (CE6000-120 PLUS)

Three sizes to best suit your applications

The size of these three models corresponds to their mountable media widths: 484 mm (19 in.), 712 mm (28 in.), and 1346 mm (52 in.).

Create advanced cutting designs and control cutting plotters with enhanced software.

11001

Adobe Illustrator CC2018/CC2017/CC2015.3/CC2014/CC/CS6/CS5/CS4 Corel DRAW Graphics Suite 2017/X8/X7/X6/X5/X4

NEW

Plug-in software for Illustrator & CoreIDRAW

Cutting Master 4

Cutting Master 4 is Graphtec plug-in software for Adobe Illustrator and CorelDRAW Graphics Suite.

It sends cut data to the plotter and includes a variety of functions such as: preview, registration mark creation, tool conditions, cut job settings and more. Cutting Master 4 is easy to use and enables you to get the best performance from your plotter.

Supported OS''	Windows 10 / 8.1 / 8 / 7 Mac OS X 10.7 - macOS 10.13	Supported software"
< Major Featu	ures >	

 Editing position on media, enlarging and reducing the graphic directly within the preview windows
 Creating an outline of a letter, recognizing a line width and the overlap
 Output by layer or colore Insert weeding lines & borders • Split large objects into smaller pieces with the tiling function • Supports the connection and switching of multiple plotters

NEW

Graphic design software Graphtec Pro Studio Graphtec Studio

Easy-to-use application software for creating original designs. Includes enhanced functions such as auto-shapes, shading, and editing functions. It can also configure the cutting conditions and other settings on the plotter. Supports importing of EPS, Ai*3, CMX*3, and PDF*3 file types. Graphics created with other popular design software can be imported into



Supported OS ^{*1}	Graphtec Pro Studio	Windows 10 / 8.1 / 8 / 7			
supported OS	Graphtec Studio	Mac OS X 10.6 - macOS 10.13			
< Major Features >					

• Supports the connection and switching of multiple plotters • Import EPS, DXF format files and other raster format files • Output by color • Insert weeding lines & borders*



Intuitive operation

Graphtec greatly values the importance of simple operability - which is reflected through the CE6000's intuitive operation panel, quickly adjustable user settings, and automatic registration mark sensing system to support print and cut alignment.

Large, Backlit LCD screen

Clearly navigate settings of the CE6000 using its large LCD screen (240 x 128 dots) and tactile control panel. This screen is icon driven and supports 10 anguages.

Easier to cut in simple operation mode !

Simple mode

Two set up menus, Simple and Normal, are available and can be chosen by the operator as desired. In the Simple operation mode, selecting the type of media also sets the necessary cutting conditions.



Saving cutting conditions 8 separate cutting conditions for different media types can be set and stored on the CE6000, making it easy to swtich between jobs.



Improved Print & Cut productivity with ARMS 5.0 (Advanced Registration Mark Sensing system)

4-point axis alignment

This feature compensates for any skewing and shrinking on the X and Y-axis using sophisticated algorithms. This leads to more accurate registration and improves the reliability and quality of Print & Cut.

±,

Distorted

graphics in printing

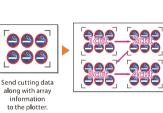
Cut with Graphtec 4 point axis alignment

Cut in general

Multiple-mark compensation

When a design is printed using the matrix copy function, the marks are read and contour cutting is repeated for each copy. It can significantly improve productivity for Print and Cut

* This function is available when supported software is used



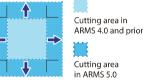
Copy with ARMS

The COPY key allows fast access for making copies of downloaded data. It also supports cutting data including the ARMS control command for processing multiple sheets without a PC.



The ARMS system expands the cutting area to include outside of the area enclosed by registration marks. This increases production efficiency by reducing media waste.

Expanded effective cutting area



CE6000-120 PLUS

Carrier sheet is required for feeding the media. In the CE6000-60 PLUS and CE6000-120 PLUS Operated with Graphtec specified cutting conditions and med In long-length cutting jobs, the basket is used. and media

Full of functions specialized for cutting! Fit to create advanced design and more productivity

NEW

al Advanced graphic design software

Graphtec Pro Studio Plus

Limited Edition Software NEW LINEUP Graphtec Pro Studio Plus for Rhinestone Graphtec Pro Studio Plus for Auto Nesting


This is the enhanced edition of Graphtec Pro Studio. It is optional software with functions for improving productivity and advanced design. Additional functions include: transformation of characters and graphics, bar-code creation, nesting, directional change and changing cutting order, and more.

< Major Features

- Deformation, shadow, and stripe of texts and shapes Spell Check Vectoring Filter for bitmap image Serialized number, Bar-code, QR code, etc. Power Nest (Nesting)
- Cutting simulation (Changing cutting order) Output by layer or color

< Major Features of Graphtec Pro Studio Plus for Rhinestone >

• Power Nest (Nesting)





QR code, data matrix, bar code, etc

Serialized number, Bar-code, QR code, etc.



OS compatibility or applic te or contact your local r d with Windows OS only

Specifications	CE6000-40 PLUS	CE6000-60 PLUS	CE6000-120 PLUS			
Configuration	Grit roller with digital servo drive syste		CL0000-120 FL03			
Maximum cutting area (W x L)	375 mm x 50 m (*1)	603 mm x 50 m (*1)	1213 mm x 50 m (*1)			
Cutting area of guaranteed accuracy (W x L)	356 mm x 2 m (*1)	584 mm x 2 m (*1)	1194 mm x 2 m (*1)			
(when using the basket)	550 mm x 2 m (1)	(584 mm x 5 m) (*1)	(1194 mm x 5 m) (*1)			
Mountable media width	Min. 50 mm to max. 484 mm	Min. 50 mm to max. 712 mm	Min, 120 mm to max, 1346 mm			
Number of push rollers	2 rollers	Min. 50 mm to max. 712 mm	4 rollers			
	600 mm/s, in all directions	000 mm /s at 450 mm sla	1000 mm/s, at 45° angle			
Maximum cutting speed Maximum acceleration	21,2 m/s ² , at 45° direction	900 mm/s, at 45° angle				
Maximum cutting force	4.41 N (450 gf) in 38 steps					
Minimum character size	Approx. 5 mm alphanumeric (varies depending on character font and type of media)					
Programmable resolution	GP-GL: 0.1 / 0.05 / 0.025 / 0.01 mm, HP	'-GL''': 0.025 mm				
Repeat-ability	Max. 0.1 mm in plot up to 2 m (*1)					
Mountable number of tools	1 too					
B l ade type	Supersteel					
Pen type	Oil-based ballpoint, Water-based fiber-tip pen					
Vledia type	Self-adhesive marking film (vinyl, fluorescent, reflective) excluding high-intensity reflective film, up to 0.25 mm thickness					
	Polyester film, up to 0.25mm thickness (unguaranteed accuracy)					
Perforation cutting	Yes (performed by force control)					
nterface	RS-232C, USB2.0					
Buffer memory	2 MB					
Command sets	GP-GL / HP-GLTM emulation (Set by command or auto-detect)					
Display	Graphic type LCD with back-light (240dots x 128dots), supports 10 languages					
Registration mark sensing system	Marks are scanned by an optical sense	or (ARMS5.0), Segment area and Multiple marks compens	ation, 4-points axis alignment, Auto mark detect			
Alignment accuracy	Maximum 0.3 mm with printed image (when reading registration marks specified by this machine)					
Power source	100 to 120, 200 to 240 V AC (Auto switch), 50 / 60 Hz					
Power consumption	120 VA					
Operating environment	10 to 35 °C, 35 to 75 % R.H. (non-condensing)					
Guaranteed accuracy environment	16 to 32 °C, 35 to 70 % R.H. (non-condensing)					
External dimensions (W x D x H)	Approx. 672 x 338 x 266 mm	Approx. 900 x 593 x 1046 mm Approx. 1541 x 736 x 1250 mm				
Weight	Approx. 10.5 kg	Approx. 21 kg (including stand 8.1 kg)	Approx. 40.5 kg (including stand 16.4 kg)			
Compatible OS (*2)	Windows 10 / 8.1 / 8 / 7, Mac OS X 10.6 to macOS 10.14 (Graphtec Studio : 10.6-10.14, Cutting Master 4: 10.7-10.14)					
Supported software (*3)		(for Windows)(*4), Graphtec Studio (for Mac), Windows of				
Compatibility Standards Safety	UL/cUL, CE mark, RoHS Directive					
EMC	VCCI Class A, FCC Class A, EN55032 Cl	ass A				

EMC VCCI Class A, FCC Class A, EN55032 Class A

* The CE6000 Plus series is a product combining the CE 6000 series cutting plotter with the latest software.
*1: Operated with Graphtec specified cutting condition and media. For long-length cutting, the basket is used.
*2: For more information regarding OS / application software compatibility, please check the Graphtec website or contact your local representative of Graphtec.
*3: The software can be downloaded from Graphtec website.
*4: The software can be used by downloading from the WEB site for this software according to the procedure manual.

Options					
ltem	Part No.	CE6000 Plus		us	Description
		40	60	120	
Stand	ST0100	-	0	-	Stand for CE6000-60
Media catch basket	PG0100	-	0	-	Basket for CE6000-60
	PG0101	-	-	0	Basket for CE6000-120
Graphtec Pro Studio Plus	OPS682-PLS	0	0	0	Design software including all advanced functions. (1 license)
Graphtec Pro Studio Plus	OPS682-RSF	0	0	0	Limited edition of rhinestone function only.
for Rhinestone					(1 license)
Graphtec Pro Studio Plus	OPS682-ANF	0	0	0	Limited edition of auto nesting function only.
for Auto Nesting					(1 license)
🔿: Available					

ltem	Part No.	CE6000 Plus		JS	Description	Package
		40	60	120		5
Cutting blade holder	PHP33-CB09N-HS	0	0	0	For CB09U series blade with plastic tip	1 set/pack
	PHP33-CB15N-HS	0	0	0	For CB15U series blade with plastic tip	1 set/pack
Cutting blade	CB09-P	0	0	0	0.9mm dia. supersteel blade	5 blades/pack
	CB09UB-5	0	0	0	0.9mm dia. supersteel blade	5 blades/pack
	CB09UB-K60-5	0	0	0	0.9mm dia. for cutting thin film	5 blades/pack
	CB15U-5	0	0	0	1.5mm dia. supersteel blade	5 blades/pack
_oupe	PM-CT-001	0	0	0	Checking length & quality of blade tip,	1 set/pack
					for PHP33 and PHP35 series	
Water-baced fiber-tip pen,	PHP31-FIBER	0	0	0	Pen holder for KF700 series	1 set/pack
pen holder	KF700-BK	0	0	0	Black colour pen	10 pens/pack
	KF700-RD	0	0	0	Red colour pen	10 pens/pack
	KF700-BL	0	0	0	Blue colour pen	10 pens/pack
Oil-based ballpoint pen,	PHP34-BALL	0	0	0	Pen holder for KB700-BK	1 set/pack
pen holder	KB700-BK	0	0	0	Black colour pen	10 pens/pack
Carrier sheet of media	CR09300-A3	0	0	0	A3 size, for no liner type media	2 sheets/pack
Cutting mat	CE6-CM40-2	0	-	-	For CE6000-40 PLUS	2 mats/pack
	CE6-CM60-2	-	0	-	For CE6000-60 PLUS	2 mats/pack
	CE6-CM120-2	-	-	$\left \right\rangle$	For CE6000-120 PLUS	2 mats/pack

ltem	QTY	Description
Power cord	1	Cord type varies by country
Cutting blade holder	1	PHP33-CB09N-HS for CB09 cutting blade
Cutting b l ade	1	CB09UB, 0.9mm dia. supersteel blade
Loupe	1	PM-CT-001,
		for checking length and quality of blade tip
Separate cutter	1	For manually cutting from sheets and rolls
Fiber-tip pen holder	1	PHP31-FIBER for KF700 fiber-tip pen
Water-based fiber-tip pen	1	KF700-BK (black ink)
Carrier sheet of media(*5)	1	A3 size, 1 sheet/pack for CE6000-40
Tray for roll media stock	1	For CE6000-40, -60(*6)
Stand	1	For CE6000-60(*6), CE6000-120
USB cable	1	USB cable, 2.9 m long
DVD-ROM	1	User' s manual, Windows driver,
		Plotter Controller,
		Cutting Master4
		(plug-in software forillustrator/
		CoreIDRAW in Windows,illustrator in Mac),
		Graphtec Pro Studio
		(design software for Windows),
		Graphtec STUDIO
		(Design software for Mac)
Printed document	1	Ouick manual Safety manual

 Printed document
 1
 Quick manual, Safety manua

 *5:
 It is included only with CE 6000-40 PLUS.

 *6:
 In the CE6000-60 PLUS, either the roll media stock tray or the stand will be included depending on the order.

CE6000Plus_JE10544_4D

Brand names and product names listed in this brochure are the trademarks or registered trademarks of their respective owners.
Items mentioned are subject to change without notice. For more information about product, please check the web site or contact your local representative.

For using equipment in correctly and safely .The before using it, please read the user manual and then please use it properly in accordance with the description. .To avoid an occurrence of malfunction or an electric shock by leakage, please ensure ground connection and use it in specified power source



503-10 Shinano-cho, Totsuka-ku, Yokohama 244-8503, Japan Tel:+81-45-825-6250 Fax:+81-45-825-6396

Website http://www.graphteccorp.com