# Best-Rite 4' x 8' Dura-Rite Whiteboard with Silver Presidential Trim

## **Instruction Manual**



Call Us at 1-800-944-4573

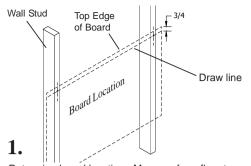


### Which board assembly instructions should you use?

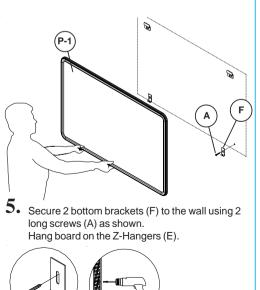
Use <b>L-Clip</b> instructions for	Use <b>Z-Clip</b> instructions for
ABC Trim	Ultra Trim
Aluminum Trim	Presidential Trim
Deluxe Wood Trim	31 Trim
48 Trim	Euro Trim

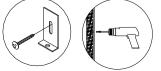
Scroll down for instructions.

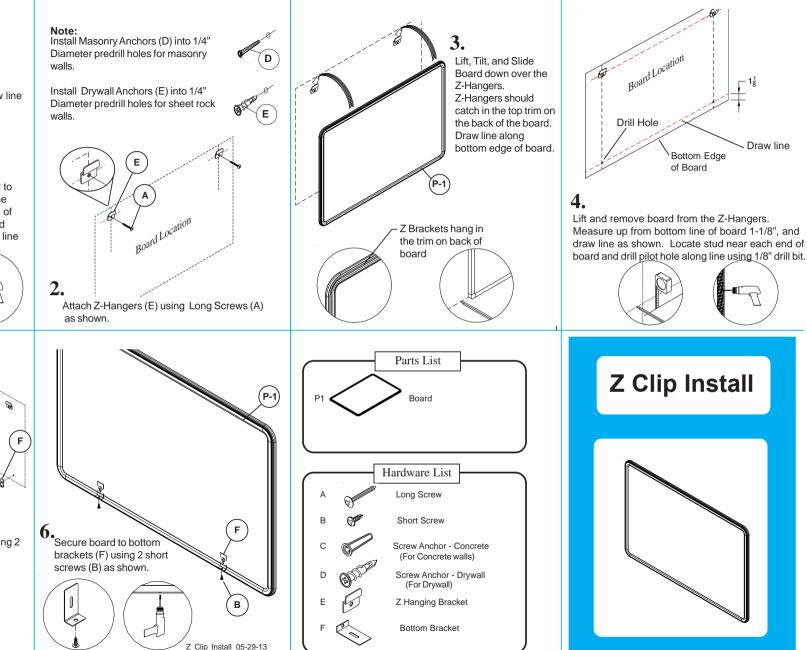
#### **Z** Clip Install Instructions

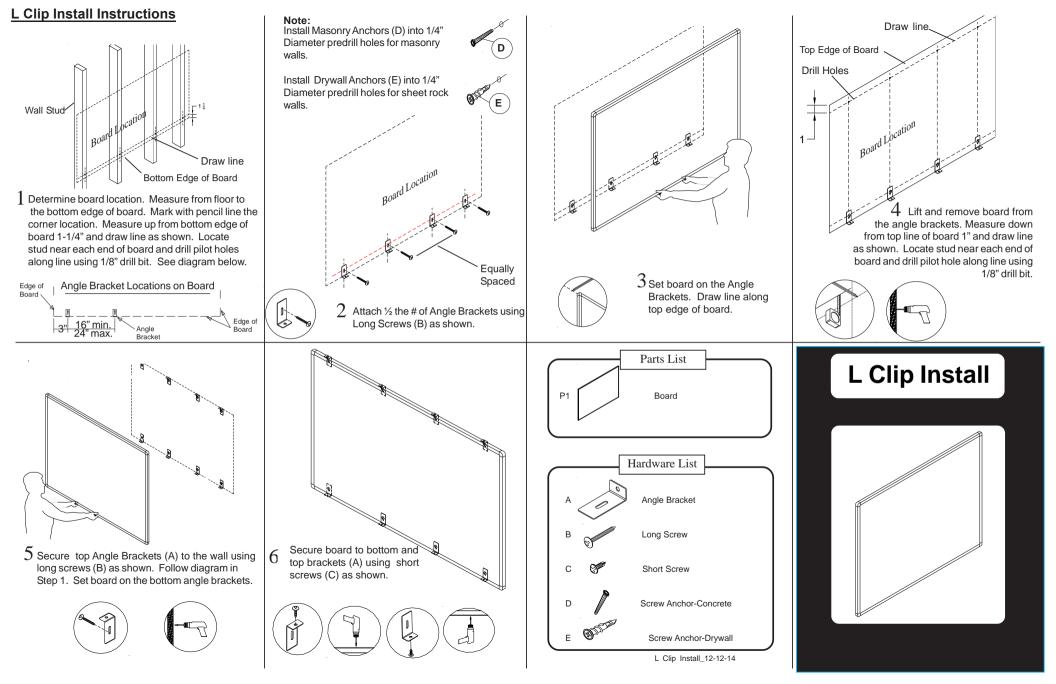


Determine board location. Measure from floor to the top edge of board. Mark with pencil line the corner location. Measure down from top edge of board 3/4", and draw line as shown. Locate stud near each end of board and drill pilot hole along line using 1/8" drill bit.







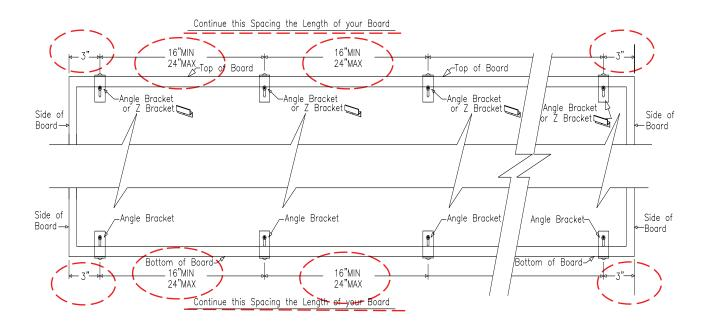






Please read and follow these instructions! Failure to follow these instructions will void your warranty and could result in board failure and possible injury.

- 1. Always use the correct supplied mounting hardware for the type wall your board will be mounted on.
- 2. Use the correct stated predrill for the type anchor you will be using.
- **3.** The Angle Brackets and Z Clips <u>MUST</u> be installed according to the layout and spacing as shown below.



NOTE: For more information, please refer to our web-site: www.partsandinstructions.com

L-Clip\_09-08-15

#### **Proper L-Clip Layout**

