Best-Rite 4' x 4' Sentinel AM Natural Cork Bulletin Board with Black Presidential Trim

Instruction Manual



Call Us at 1-800-944-4573

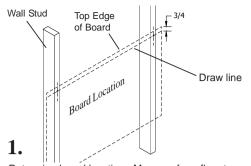


Which board assembly instructions should you use?

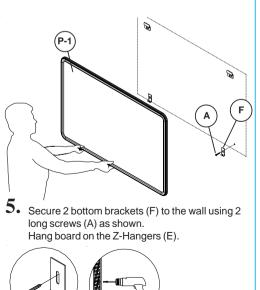
Use L-Clip instructions for	Use Z-Clip instructions for
ABC Trim	Ultra Trim
Aluminum Trim	Presidential Trim
Deluxe Wood Trim	31 Trim
48 Trim	Euro Trim

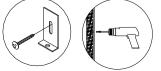
Scroll down for instructions.

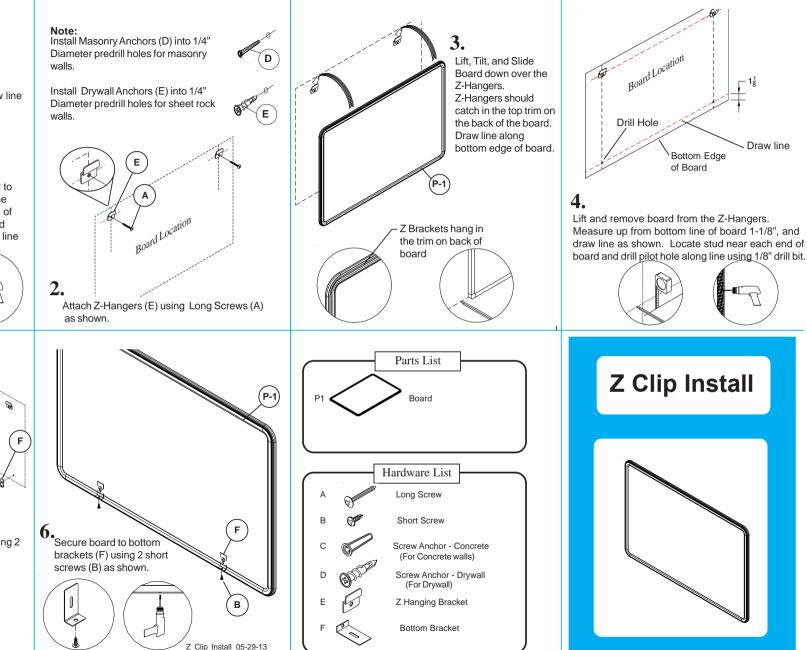
Z Clip Install Instructions

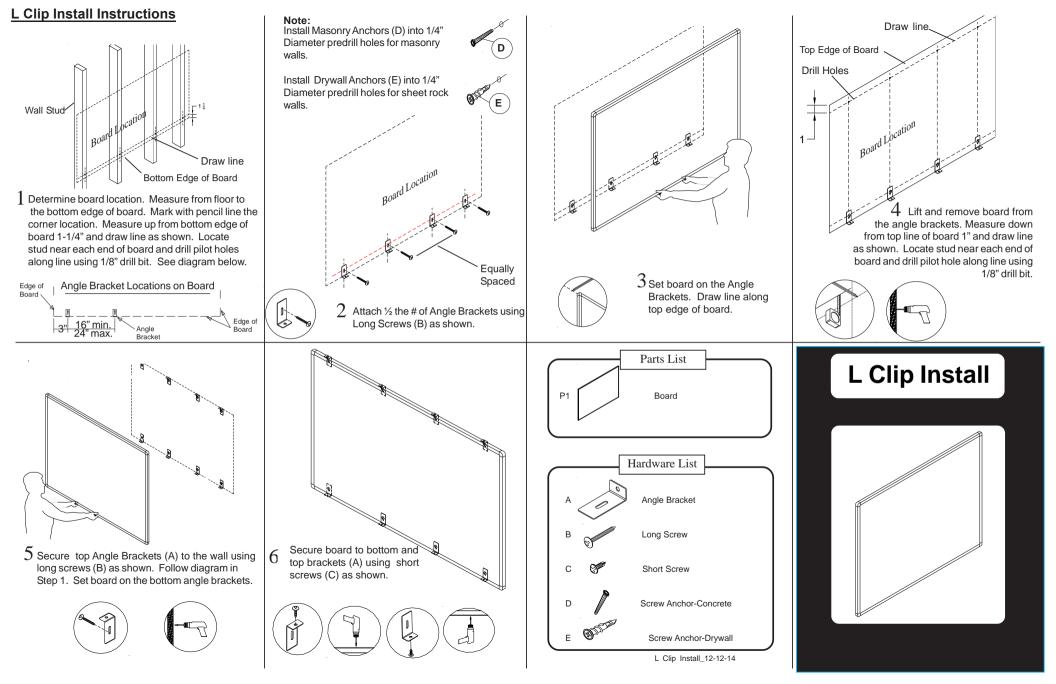


Determine board location. Measure from floor to the top edge of board. Mark with pencil line the corner location. Measure down from top edge of board 3/4", and draw line as shown. Locate stud near each end of board and drill pilot hole along line using 1/8" drill bit.







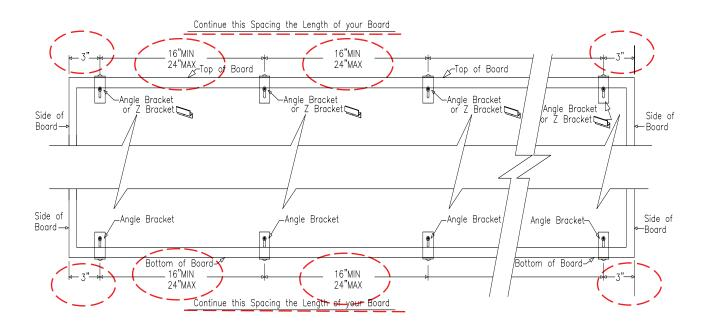






Please read and follow these instructions! Failure to follow these instructions will void your warranty and could result in board failure and possible injury.

- 1. Always use the correct supplied mounting hardware for the type wall your board will be mounted on.
- 2. Use the correct stated predrill for the type anchor you will be using.
- **3.** The Angle Brackets and Z Clips <u>MUST</u> be installed according to the layout and spacing as shown below.



NOTE: For more information, please refer to our web-site: www.partsandinstructions.com

L-Clip_09-08-15

WWW.MYBINDING.COM

Proper L-Clip Layout

