# *H. Wilson WT26GE Green* 24.5" High Tuffy Utility A/V Cart (2-Shelf Putty Legs)

Sell Sheet



Call Us at 1-800-944-4573

**LN** H.WILSON Tuffy Presentation Stations

#### Tuffy Black Presentation Stations - 42"H x 24"W x 18"D



#### NEW Tuffy Pullout Shelf Series

19 5⁄8 W x 15 5⁄8 D

Shelves are constructed with a injection molded thermoplastic resin. Will not chip, warp, rust or peel. Shelves have a <sup>1</sup>/<sub>4</sub>" safety retaining lip and are available in 12 unique colors.

Locking steel cabinet panels fit firmly into the specially molded leg slots.

A set of silent roll, 4" full swivel ball bearing casters, two with locking brakes.

Includes a 3-outlet UL listed electrical assembly with a 15 ft. cord.

Shelf Color Code:	Black	<b>Gray</b> GY	<b>Putty</b> OW	<b>Red</b> R	<b>Burgundy</b> BY	<b>Blue</b> BU
	<b>Yellow</b> Y	Orange OR	Hunter Green HG	Green G	Purple P	<b>Navy</b> Z



WTPSLP42E-B



TPSLP42C2E-B

WTPS42C2E-B



WTPS42E-B



WT42C2E-B

## **LN** H.WILSON Tuffy Presentation Stations

### Tuffy Black Presentation Stations - 42"H x 24"W x 18"D





## **LN** H.WILSON Tuffy Presentation Stations

### Tuffy Black Presentation Stations - 34"H x 24"W x 18"D



#### NEW Tuffy Pullout Shelf Series

19 %″W x 15 %″D

Shelves are constructed with a injection molded thermoplastic resin. Will not chip, warp, rust or peel. Shelves have a ¼″ safety retaining lip and are available in 12 unique colors.

Locking steel cabinet panels fit firmly into the specially molded leg slots.

A set of silent roll, 4" full swivel ball bearing casters, two with locking brakes.

Includes a 3-outlet UL listed electrical assembly with a 15 ft. cord.



WT34C2E-B



TPS34C2E-B

WT34E-B



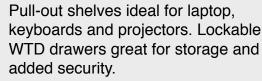
WT34C2E-B/WTD



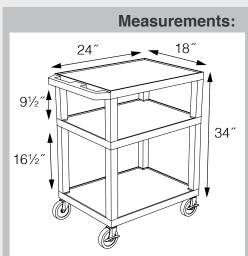
WT34E-B/WTD

**Tuffy Presentation Stations** H.WILSON

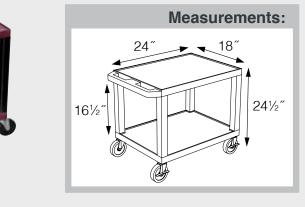
#### Tuffy Black Presentation Stations - 42"H x 24"W x 18"D







26" Tuffy Carts



16" Tuffy Carts







**WT26C2E-B** 



Black Gray Putty Red Burgundy Blue OW ΒY ΒU Hunter Purple Yellow Orange Green Navy Green HG γ OR G Ζ Ρ

To specify which shelf color is ordered, replace  $\star$  in this example product number with shelf color code of choice:

#### WT34 C2E-B

**WT26E-B** 

#### WT1642-B

Includes 16", 26", 34" & 42" legs to make a variaty of cart heights. WT2642-B Includes 26", 34" & 42" legs to make a variaty of cart heights. The WT2642 also includes

cabinet panels.