# H. Wilson Tuffy WT42BUE-N Blue 42" High Tuffy Utility A/V Cart (3-Shelf Nickel Legs)



#### Tuffy Nickel Presentation Stations - 42"H x 24"W x 18"D



NEW Tuffy Pullout Shelf Series

19 %"W x 15 %"D

Shelves are constructed with a injection molded thermoplastic resin. Will not chip, warp, rust or peel. Shelves have a ¼" safety retaining lip and are available in 12 unique colors.

Locking steel cabinet panels fit firmly into the specially molded leg slots.

A set of silent roll, 4" full swivel ball bearing casters, two with locking brakes.

Includes a 3-outlet UL listed electrical assembly with a 15 ft. cord.

Shelf Color Code:

Black	<b>Gray</b>	<b>Putty</b>	<b>Red</b>	Burgundy	<b>Blue</b>
	GY	OW	R	BY	BU
Yellow Y	Orange OR	Hunter Green HG	<b>Green</b> G	Purple	<b>Navy</b> Z





WTPS42C4E-N



WTPS42E-N



WT42C4E-N

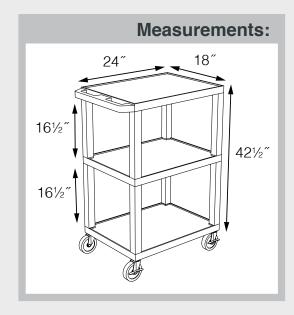
Tuffy Nickel Presentation Stations - 42"H x 24"W x 18"D



Front & Side pull-out shelves ideal for laptop, keyboards and projectors. Lockable WTD drawers great for storage and added security.

19 %"W x 13 %"D







WT42E-N







WT42C4E-N/WTD

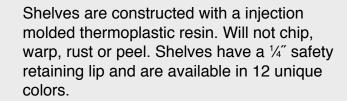
WT42E-N/WTD

Tuffy Nickel Presentation Stations - 34"H x 24"W x 18"D





19 %"W x 15 %"D



Locking steel cabinet panels fit firmly into the specially molded leg slots.

A set of silent roll, 4" full swivel ball bearing casters, two with locking brakes.

Includes a 3-outlet UL listed electrical assembly with a 15 ft. cord.





WT34C4E-N



WT34E-N



WT34C4E-N/WTD



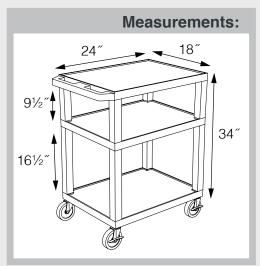
WT34E-N/WTD

#### Tuffy Nickel Presentation Stations - 42"H x 24"W x 18"D



Pull-out shelves ideal for laptop, keyboards and projectors. Lockable WTD drawers great for storage and added security.





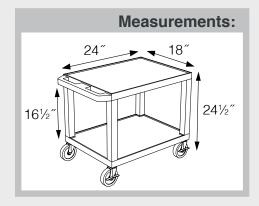
### 26" Tuffy Carts



WT26C4E-N



WT26E-N



Shelf Color Code:

Black	<b>Gray</b> GY	<b>Putty</b> OW	<b>Red</b> R	Burgundy BY	<b>Blue</b> BU
Yellow Y	Orange OR	Hunter Green HG	<b>Green</b> G	Purple	Navy Z

To specify which shelf color is ordered, replace ★ in this example product number with shelf color code of choice:

WT34★C4E-N

#### WT1642-N

Includes 16", 26", 34" & 42" legs to make a variaty of cart heights. **WT2642-N** 

Includes 26", 34" & 42" legs to make a variaty of cart heights. The WT2642 also includes cabinet panels.

#### 16" Tuffy Carts



WT16E-N