H. Wilson Tuffy WT42C2E Black 42" High Tuffy Utility A/V Cart with Cabinet (3-Shelf Black Legs)

Sell Sheet



Call Us at 1-800-944-4573

LN H.WILSON Tuffy Presentation Stations

Tuffy Black Presentation Stations - 42"H x 24"W x 18"D



NEW Tuffy Pullout Shelf Series

19 5⁄8 W x 15 5⁄8 D

Shelves are constructed with a injection molded thermoplastic resin. Will not chip, warp, rust or peel. Shelves have a ¹/₄" safety retaining lip and are available in 12 unique colors.

Locking steel cabinet panels fit firmly into the specially molded leg slots.

A set of silent roll, 4" full swivel ball bearing casters, two with locking brakes.

Includes a 3-outlet UL listed electrical assembly with a 15 ft. cord.

Shelf Color Code:	Black	Gray GY	Putty OW	Red R	Burgundy BY	Blue BU
	Yellow Y	Orange OR	Hunter Green HG	Green G	Purple P	Navy Z



WTPSLP42E-B



TPSLP42C2E-B

WTPS42C2E-B



WTPS42E-B



WT42C2E-B

LN H.WILSON Tuffy Presentation Stations

Tuffy Black Presentation Stations - 42"H x 24"W x 18"D





LN H.WILSON Tuffy Presentation Stations

Tuffy Black Presentation Stations - 34"H x 24"W x 18"D



NEW Tuffy Pullout Shelf Series

19 %″W x 15 %″D

Shelves are constructed with a injection molded thermoplastic resin. Will not chip, warp, rust or peel. Shelves have a ¼″ safety retaining lip and are available in 12 unique colors.

Locking steel cabinet panels fit firmly into the specially molded leg slots.

A set of silent roll, 4" full swivel ball bearing casters, two with locking brakes.

Includes a 3-outlet UL listed electrical assembly with a 15 ft. cord.



WT34C2E-B



TPS34C2E-B

WT34E-B



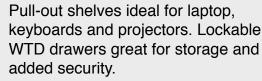
WT34C2E-B/WTD



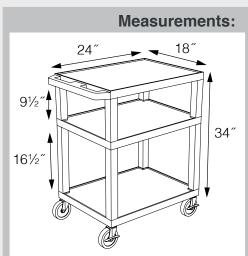
WT34E-B/WTD

Tuffy Presentation Stations H.WILSON

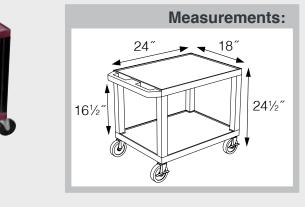
Tuffy Black Presentation Stations - 42"H x 24"W x 18"D







26" Tuffy Carts



16" Tuffy Carts







WT26C2E-B



Black Gray Putty Red Burgundy Blue OW ΒY ΒU Hunter Purple Yellow Orange Green Navy Green HG γ OR G Ζ Ρ

To specify which shelf color is ordered, replace \star in this example product number with shelf color code of choice:

WT34 C2E-B

WT26E-B

WT1642-B

Includes 16", 26", 34" & 42" legs to make a variaty of cart heights. WT2642-B Includes 26", 34" & 42" legs to make a variaty of cart heights. The WT2642 also includes

cabinet panels.